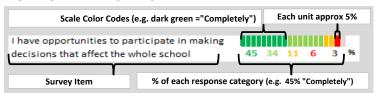
CHICAGO AGRICULTURE HS

MY VOICE, MY SCHOOL Parent/Guardian Survey 2016 Report

HOW TO READ THIS REPORT



MEASURE SCORES

- Scores are calculated by aggregating the response items in that measure, giving more weight to those reponse items that are harder to agree with.
- · Because schools are compared to other schools in the district, performance may be labeled "weak" despite having a majority of positive responses to individual items.

SCORE SCALE 80-100 VERY STRONG STRONG NEUTRAL WFAK

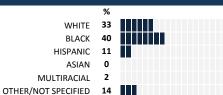
0-19 VERY WEAK

RESPONSE RATE

37% My School's Response Rate

- Results not reported for schools with a response rate less than 30%.
- · Response rate estimated by dividing the school's April 2016 enrollment by total number of children parents report having at the school.

SURVEYED PARENT RACE



SCHOOL RECOMMENDATION

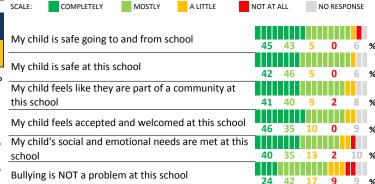
How likely are parents to recommend this school, on a scale of 1 to 10?

My School's Average Score

8.9

SCHOOL SAFETY

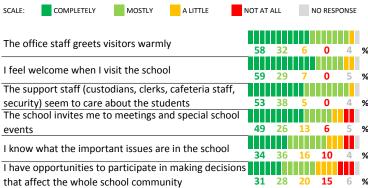




SCHOOL COMMUNITY

| My School's Score | 46 | NEUTRAL |
|-------------------|----|---------|
|-------------------|----|---------|

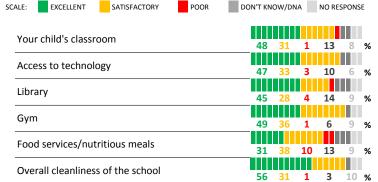
How much do you agree with the following statements about your child's school?



QUALITY OF FACILITIES

| My School's Score | 62 | STRONG |
|-------------------|----|--------|
|-------------------|----|--------|

How would you rate the quality of the following facilities at your school?



PARENT-TEACHER PARTNERSHIP

| My Scl | hool's Score | 27 | WEAK |
|--------|--------------|------|------|
| | | | |

| , | | | | | | |
|--|--------|-----|----|--------|------|---|
| How much do you agree with the following statements about your child's | | | | | | |
| teacher? | | | | | | |
| SCALE: COMPLETELY MOSTLY A LITTLE | NOT AT | ALL | N | O RESF | ONSE | |
| | | | | | | |
| The teacher(s) respects me | | | | | | |
| | 55 | 34 | 5 | 0 | 5 | % |
| The teacher(s) does his or her best to help my child | t | | | | | |
| learn | 47 | 38 | 10 | 0 | 5 | % |
| The teacher(s) always has my child's best interest in | n | | | | | |
| mind | 47 | 36 | 10 | 1 | 6 | % |
| I am comfortable sharing my concerns with this | | | | | | |
| teacher(s) | 55 | 30 | 7 | 2 | 5 | % |
| My child can learn a lot from this teacher(s) | | | | | | |
| | | 35 | 9 | 0 | 6 | % |
| My child will be more successful as an adult because | se | | | | | |
| of this teacher(s) | 45 | 34 | 12 | 2 | 7 | % |
| The teacher(s) let me know what they are working | | | | | | |
| on in class | 32 | 29 | 16 | 17 | 6 | % |
| The teacher(s) contacts me personally to discuss m | y | | | | | |
| child (strengths, weaknesses) | 26 | 23 | 10 | 35 | 6 | % |
| The teacher(s) provides suggestions for how to | | | | | | |
| support my child in school | 31 | 27 | 18 | 17 | 6 | % |
| | | | | | | |

ADDITIONAL ITEMS

COMPLETELY

| How much o | do you agree | with the foll | owing stateme | nts? |
|------------|--------------|---------------|---------------|------|
| MADIETELV | MOSTLV | A LITTLE | NOT AT ALL | |

| | SCALE. COMPLETELY MIOSTLY A LITTLE | NOT AT ALL NO RESPONSE |
|---|---|-----------------------------|
| , | | |
| | I'm happy with my child's summer learning | |
| , | opportunities. | 32 32 13 11 11 % |
| | I feel like grading practices in this school are fair | |
| , | rieerlike grading practices in this school are fail | 37 44 8 2 9 % |
| | The children at this school respect the school staff | |
| , | The children at this school respect the school stair | 28 51 8 2 10 % |
| | School ID - 609753 Network - ISP | |



NO DECDONICE